# INVESTIGATIONS ON A "EXPONENTIAL-EXPONENTIATED-EXPONENTIAL" GROWTH MODEL

# ANNA MALINOVA<sup>1</sup>, OLGA RAHNEVA<sup>2</sup>, TODORKA TERZIEVA<sup>3</sup>, AND EVGENIA ANGELOVA<sup>4</sup>

<sup>1,3,4</sup>Faculty of Mathematics and Informatics University of Plovdiv Paisii Hilendarski
24, Tzar Asen Str., 4000 Plovdiv, BULGARIA
<sup>2</sup>Faculty of Economy and Social Sciences University of Plovdiv Paisii Hilendarski
24, Tzar Asen Str., 4000 Plovdiv, BULGARIA

**ABSTRACT:** In this paper we study the characteristic - "saturation" of the cumulative distribution function of the "Type I General Class of Distributions" proposed by *Hamediani et al.* [1] to the horizontal asymptote in the Hausdorff sense.

We also analyze some experimental data.

The experiments show that in some cases the use of the model proposed in [1] and analyzed in this article with "respect to the Hausdorff distance" is satisfactory.

Numerical examples, illustrating our results are presented using programming environment CAS Mathematica.

#### **AMS Subject Classification:** 41A46

**Key Words:** Type I general exponential–exponentiated–exponential model (EEEM), Heaviside function, Hausdorff approximation

Received:	July 10, 2019;	Accepted:	October 22, 2019;
Published:	October 29, 2019.	doi:	10.12732/npsc.v27i3&4.4
Dynamic Publis	shers, Inc., Acad. Pu	ublishers, Ltd.	https://acadsol.eu/npsc

### **1. INTRODUCTION AND PRELIMINARIES**

**Definition 1.** The cdf of the "Type I general exponential–exponentialdistribution" is defined by [1]

$$M(t) = e^{\lambda (1 - ((1 - e^{-\frac{t}{\theta}})^b)^{-\alpha})},$$
(1)

for  $t \ge 0$ , and  $\lambda > 0$ , b > 0,  $\theta > 0$ ,  $\alpha > 0$ .

Some properties and applications can be found in [1]-[3]. **Definition 2.** The *shifted Heaviside step function* is defined by

$$h_{t_0}(t) = \begin{cases} 0, & \text{if} \quad t < t_0, \\ [0,1], & \text{if} \quad t = t_0, \\ 1, & \text{if} \quad t > t_0 \end{cases}$$

**Definition 3.** The Hausdorff distance [4] (the H–distance)  $\rho(f,g)$  between two interval functions f, g on  $\Omega \subseteq \mathbb{R}$ , is the distance between their completed graphs F(f) and F(g) considered as closed subsets of  $\Omega \times \mathbb{R}$ .

More precisely,

$$\rho(f,g) = \max\{\sup_{A \in F(f)} \inf_{B \in F(g)} ||A - B||, \sup_{B \in F(g)} \inf_{A \in F(f)} ||A - B||\},\$$

wherein ||.|| is any norm in  $\mathbb{R}^2$ , e. g. the maximum norm  $||(t, x)|| = \max\{|t|, |x|\};$ hence the distance between the points  $A = (t_A, x_A), B = (t_B, x_B)$  in  $\mathbb{R}^2$  is  $||A - B|| = \max(|t_A - t_B|, |x_A - x_B|).$ 

We study the Hausdorff approximation of the *shifted Heaviside step function* by the family of type (1).

### 2. MAIN RESULTS AND NUMERICAL EXAMPLES

We consider the class of this family:

$$M(t_0) = \frac{1}{2}; \quad t_0 = -\theta \ln\left(1 - \left(1 + \frac{\ln 2}{\lambda}\right)^{-\frac{1}{b\alpha}}\right). \tag{2}$$

The one-sided Hausdorff distance d between the function  $h_{t_0}(t)$  and the sigmoid (1)-(2) satisfies the relation

$$M(t_0 + d) = 1 - d.$$
 (3)

For given  $\lambda > 0$ , b > 0,  $\theta > 0$ ,  $\alpha > 0$  the nonlinear equation  $M(t_0 + d) - 1 + d = 0$  has unique positive root -d.

The model (1)–(2) for  $\lambda = 1.5, b = 0.5, \theta = 0.3, \alpha = 0.4$  and  $t_0 = 0.0486371$  is visualized on Fig. 1.

From the nonlinear equation (3) we have: d = 0.181134.

178

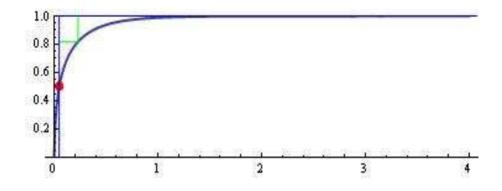


Figure 1: The model (1)–(2) for  $\lambda = 1.5, b = 0.5, \theta = 0.3, \alpha = 0.4$  and  $t_0 = 0.0486371$ ; H–distance d = 0.181134.

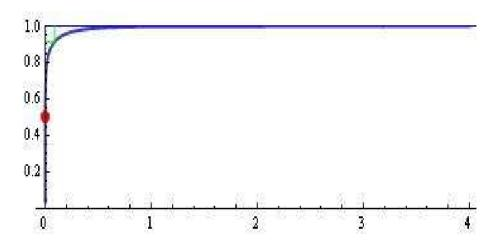


Figure 2: The model (1)–(2) for  $\lambda = 0.5, b = 0.9, \theta = 0.25, \alpha = 0.15$  and  $t_0 = 0.0003984$ ; H–distance d = 0.0862234.

The model (1)–(2) for  $\lambda = 0.5$ , b = 0.9,  $\theta = 0.25$ ,  $\alpha = 0.15$  and  $t_0 = 0.0003984$  is visualized on Fig. 2.

From the nonlinear equation (3) we have: d = 0.0862234.

Some computational examples are presented in Table 1.

From the above examples, it can be seen that the "super saturation" is faster.

1. We examine the following data for the growth of red abalone Haliotis Rufescens in Northern California (see, Fig. 3 [5])

The fitted model  $M^{ast}(t) = \omega M(t)$  for  $\lambda = 0.754$ , b = 0.775696,  $\theta = 18.6101$ ,  $\alpha = 0.749892$  and  $\omega = 270$  is visualized on Fig. 4.

2. Analysis of data "growth of the cumulative number of TREZ publications" [6],

α	b	$\lambda$	θ	$t_0$	H-distance
0.4	0.5	1.5	0.3	0.0486371	0.181134
0.4	0.5	0.9	0.25	0.0148142	0.13983
0.5	0.6	1	0.1	0.0189776	0.103801
0.15	0.9	0.5	0.25	0.0003984	0.0862234
0.2	0.7	0.4	0.15	0.00011417	0.0627285
0.12	0.6	0.7	0.15	0.000010586	0.0579859

Table 1: The Hausdorff distance d computed by nonlinear equation (3)

Age	Length(mm)
1	16.1
2	33.9
3	54.3
4	76.2
5	97.8
6	117.1
7	133.3
8	146.5
9	157.2
10	166
11	173.3
12	179.6
13	185
14	189.9
15	194

Figure 3: The extended data for modeling the growth of red abalone Haliotis Rufescens in Northern California.

# [7]

## $data\_Journal$

 $:= \{\{1.1, 5\}, \{2, 37\}, \{3, 107\}, \{4, 201\}, \{5, 298\}, \{6, 439\}, \\ \{7, 617\}, \{8, 773\}, \{9, 936\}, \{10, 1121\}, \{11, 1316\}, \\ \{12, 1451\}, \{13, 1563\}, \{14, 1629\}, \{15, 1722\}, \{16, 1788\}\};$ 

After that using the model  $M^*(t) = \omega M(t)$  for  $\lambda = 4.24, b = 0.957212, \theta = 4.77001, \alpha = 0.954099$  and  $\omega = 2000$  we obtain the fitted model (see, Fig. 5).

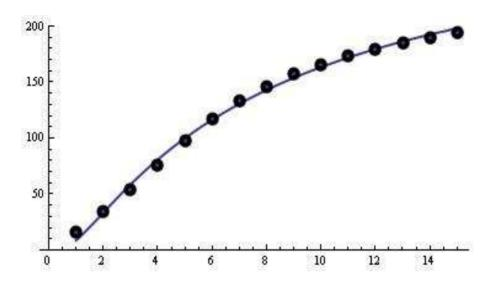


Figure 4: The fitted model  $M^*(t)$ .

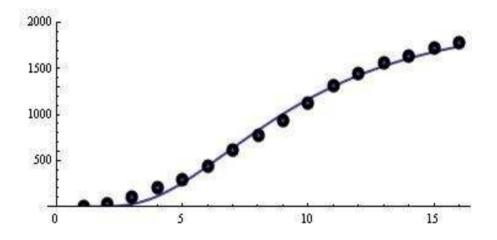


Figure 5: The fitted models  $M^*(t)$ .

### **3. CONCLUSIONS**

The proposed growth model can be successfully used with success (of course, after extensive research) in the field of analysis of Computer Viruses Propagation, Biochemical sciences and Debugging and Test Theory.

For some approximation, computational and modelling aspects, see [8]–[29].

The experiments show that in some cases the use of the model proposed in [1] and

analyzed in this article with "respect to the Hausdorff distance" is satisfactory. Specialists working in this scientific field have a say.

### ACKNOWLEDGMENTS

This work has been accomplished with the financial support by the Grant No BG05M2 OP001-1.001-0003, financed by the Science and Education for Smart Growth Operational Program (2014-2020) and co-financed by the European Union through the European structural and Investment funds.

#### REFERENCES

- G. Hamediani, H. Yousof, M. Rasekhi, M. Alizadeh, S. Najibi, Type I general exponential class of distributions, *Pak. J. Stat. Oper. Res.*, 14, No 1 (2018), 39–55.
- [2] G. Hamediani, M. Rasekhi, S. Najibi, H. Yousof, M. Alizadeh, Type II general exponential class of distributions, *Pak. J. Stat. Oper. Res.*, **15**, No 2 (2019), 503–523.
- [3] M. Abujarad, E. Abujarad, A, Khan, Bayesian survival analysis of Type I general exponential distributions, *Annals of Data Sci.*, July, 2019.
- [4] F. Hausdorff, Set Theory (2 ed.) (Chelsea Publ., New York, (1962 [1957]) (Republished by AMS-Chelsea 2005), ISBN: 978-0-821-83835-8.
- [5] L. Rogers-Bennett, D. W. Rogers, S. A. Schultz, Modeling growth and mortality of red abalone Haliotis Rufescens in Northern California, J. of Shellfish Research, 26, No. 3 (2007), 719–727.
- [6] D. Kucharavy, R. Guio, Application of logistic growth curve, Proc. Eng., 131 (2015), 280–290.
- [7] D. Satoh, Property of logistic data exposed with Gompertz model and resistance to noise in actual data, *Japan J. of Ind. and Appl. Math.*, (2019).
- [8] N. Kyurkchiev, S. Markov, On the Hausdorff distance between the Heaviside step function and Verhulst logistic function, J. Math. Chem., 54, No. 1 (2016), 109–119.
- N. Kyurkchiev, S. Markov, Sigmoid functions: Some Approximation and Modelling Aspects, LAP LAMBERT Academic Publishing, Saarbrucken (2015), ISBN 978-3-659-76045-7.

- [10] N. Kyurkchiev, A. Iliev, S. Markov, Some Techniques for Recurrence Generating of Activation Functions: Some Modeling and Approximation Aspects, LAP LAMBERT Academic Publishing, (2017), ISBN: 978-3-330-33143-3.
- [11] N. Pavlov, A. Golev, A. Iliev, A. Rahnev, N. Kyurkchiev, On the Kumaraswamy-Dagum log-logistic sigmoid function with applications to population dynamics, *Biomath Communications*, 5, No. 1 (2018).
- [12] N. Kyurkchiev, A. Iliev, A. Rahnev, Comments on a Zubair-G Family of Cumulative Lifetime Distributions. Some Extensions, *Communications in Applied Analysis*, 23, No. 1 (2019), 1–20.
- [13] N. Kyurkchiev, A. Iliev, A. Rahnev, Some comments on the Weibull-R family with baseline Pareto and Lomax cumulative sigmoids, *International Journal of Pure and Applied Mathematics*, **120**, No. 3 (2018), 461–469.
- [14] N. Pavlov, N. Kyurkchiev, A. Iliev, A. Rahnev, A Note on the Zubair-G Family with baseline Lomax Cumulative Distribution Function. Some Applications, *International Journal of Pure and Applied Mathematics*, **120**, No. 3 (2018), 471–486.
- [15] N. Kyurkchiev, A. Iliev, A. Rahnev, Investigations on the G Family with Baseline Burr XII Cumulative Sigmoid, *Biomath Communications*, 5, No. 2 (2018).
- [16] A. Iliev, N. Kyurkchiev, S. Markov, On the Approximation of the step function by some sigmoid functions, *Mathematics and Computers in Simulation*, **133** (2017), 223–234.
- [17] S. Markov, A. Iliev, A. Rahnev, N. Kyurkchiev, A Note on the Three-stage Growth Model, *Dynamic Systems and Applications*, 28, No. 1 (2019), 63–72.
- [18] S. Markov, A. Iliev, A. Rahnev, N. Kyurkchiev, A Note On the *n*-stage Growth Model. Overview, *Biomath Communications*, 5, No. 2 (2018).
- [19] R. Anguelov, N. Kyurkchiev, S. Markov, Some properties of the Blumberg's hyper-log-logistic curve, *Biomath*, 7, No. 1 (2018), 8 pp.
- [20] S. Markov, N. Kyurkchiev, A. Iliev, A. Rahnev, On the approximation of the cut functions by hyper-log-logistic function, *Neural, Parallel and Scientific Computations*, **26** No. 2 (2018), 169–182.
- [21] S. Markov, N. Kyurkchiev, A. Iliev, A. Rahnev, On the approximation of the generalized cut functions of degree p + 1 by smooth hyper-log-logistic function, *Dynamic Systems and Applications*, **27** No. 4 (2018), 715–728.
- [22] N. Kyurkchiev, A. Iliev, A. Rahnev, A new class of activation functions based on the correcting amendments of Gompertz-Makeham type, Dynamic Systems and Applications 28 (2), 2019, 243–257.

- [23] N. Pavlov, A. Iliev, A. Rahnev, N. Kyurkchiev, Some software reliability models: Approximation and modeling aspects, LAP LAMBERT Academic Publishing, (2018), ISBN: 978-613-9-82805-0.
- [24] N. Pavlov, A. Iliev, A. Rahnev, N. Kyurkchiev, Nontrivial Models in Debugging Theory (Part 2), LAP LAMBERT Academic Publishing, (2018), ISBN: 978-613-9-87794-2.
- [25] N. Kyurkchiev, A. Iliev, Extension of Gompertz-type Equation in Modern Science: 240 Anniversary of the birth of B. Gompertz, LAP LAMBERT Academic Publishing (2018), ISBN: 978-613-9-90569-0.
- [26] R. Anguelov, M. Borisov, A. Iliev, N. Kyurkchiev, S. Markov, On the chemical meaning of some growth models possessing Gompertzian-type property, *Math. Meth. Appl. Sci.*, (2017), 1–12, doi:10.1002/mma.4539.
- [27] S. Markov, A. Iliev, A. Rahnev, N. Kyurkchiev, A note on the Log-logistic and transmuted Log-logistic models. Some applications, *Dynamic Systems and Applications*, **27** No. 3 (2018), 593–607.
- [28] V. Kyurkchiev, A. Iliev, A. Rahnev, N. Kyurkchiev, Some New Logistic Differential Models: Properties and Applications, LAP LAMBERT Academic Publishing (2019), ISBN: 978-620-0-43442-5.
- [29] A. Iliev, N. Kyurkchiev, A. Rahnev, T. Terzieva, Some models in the theory of computer viruses propagation, LAP LAMBERT Academic Publishing (2019), ISBN: 978-620-0-00826-8.